16 MORTON STREET

NEW YORK, NY 10014

DECEMBER 9, 2014 ALTERATION TYPE 1 - PAA 2 - LPC APPLICATION

ARCHITECT

MATTHEW BASID ARCHITECT PLLC. 128 HUDSON STREET, 9th FLOOR NEW YORK, NEW YORK 10013 T: (212) 334-2456 F: (212) 334-5721

MEP ENGINEER

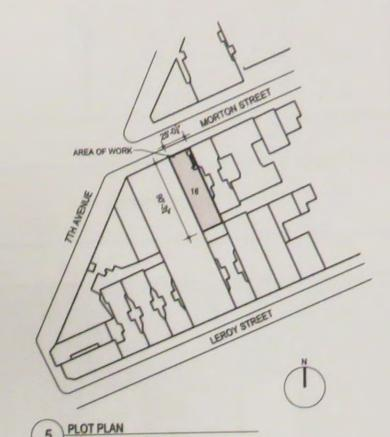
ABS ENGINEERING, PLLC 443 PARK AVE SOUTH, 3RD FLOOR NEW YORK, NEW YORK 10018 T: (546) 300-8600

STRUCTURAL ENGINEER


SANTORA ENGINEERING, LLC SA-14 114TH ST PSCHAIGHD HELL, NY 11418 T: (716) 850-8533


LM-001.00	RAMIN
TK \$44,0995 000	
1 CMHUN 1,000	COV


AMMGBI	
COVER SHEET, TAX PHOTOS, & HISTORIC PHOTOS	-
BLOCK PLAN	-
EXISTING & PROPOSED SITE PLAN	-
REAR YARD PHOTOS	-
DEMOLITION PLANS	-
PROPOSED FLOOR PLANS	
DUSTINGPROPOSED REAR ELEVATIONS	-
EXISTING PHOTO & RENDERED ELEVATION	-
EXISTING/PROPOSED SECTION - FACING WEST	-
DUSTINGSPROPOSED SECTION - FACING EAST	-
PROPOSED SIGNAGE RENDERED ELEVATION	-
	COVER SHEET, TAX PHOTOS, & HISTORIC PHOTOS BLOCK PLAN EXISTING & PROPOSED SITE PLAN REAR YARD PHOTOS DEMOLITION PLANS

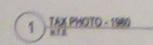








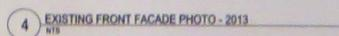


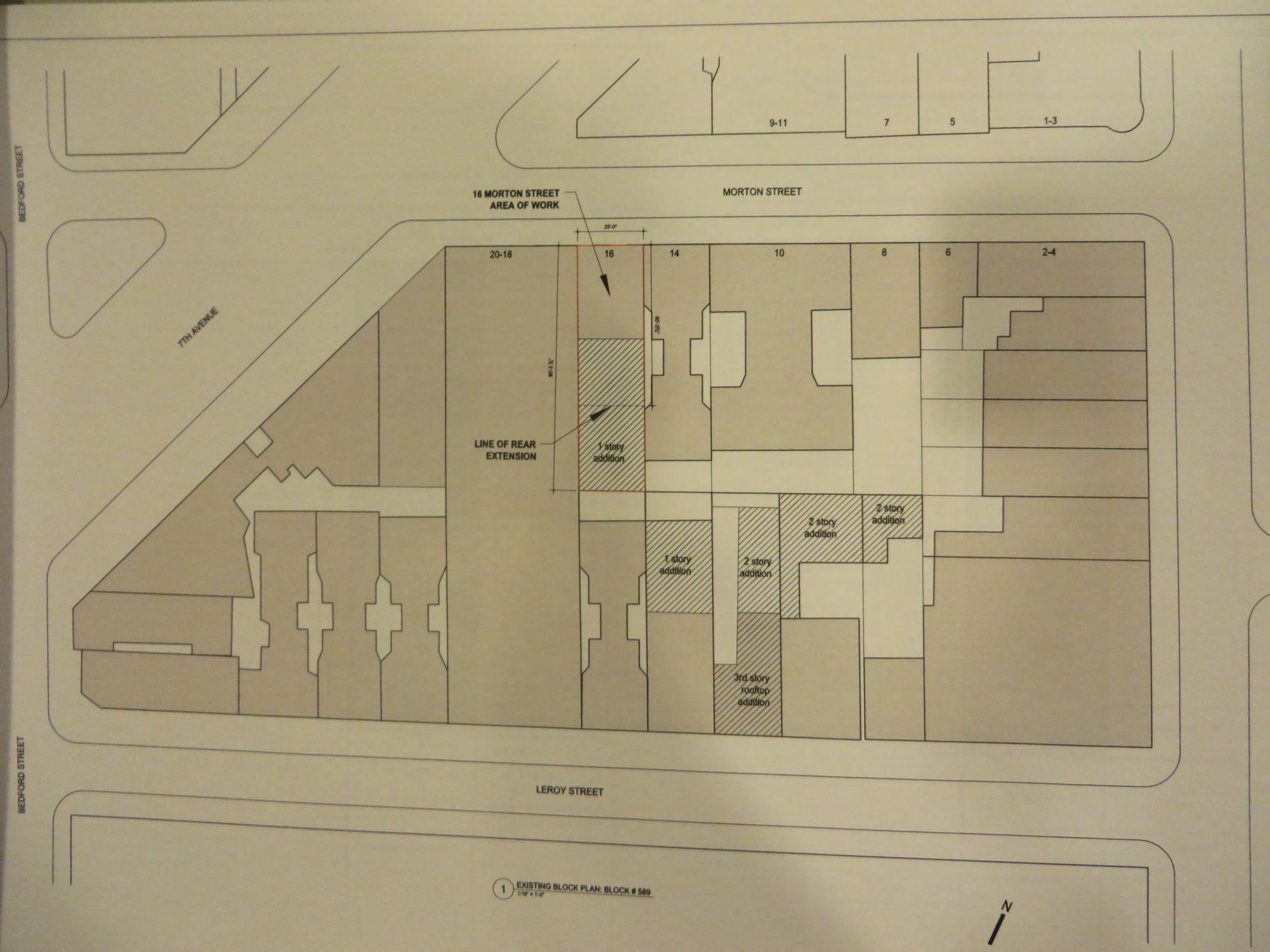


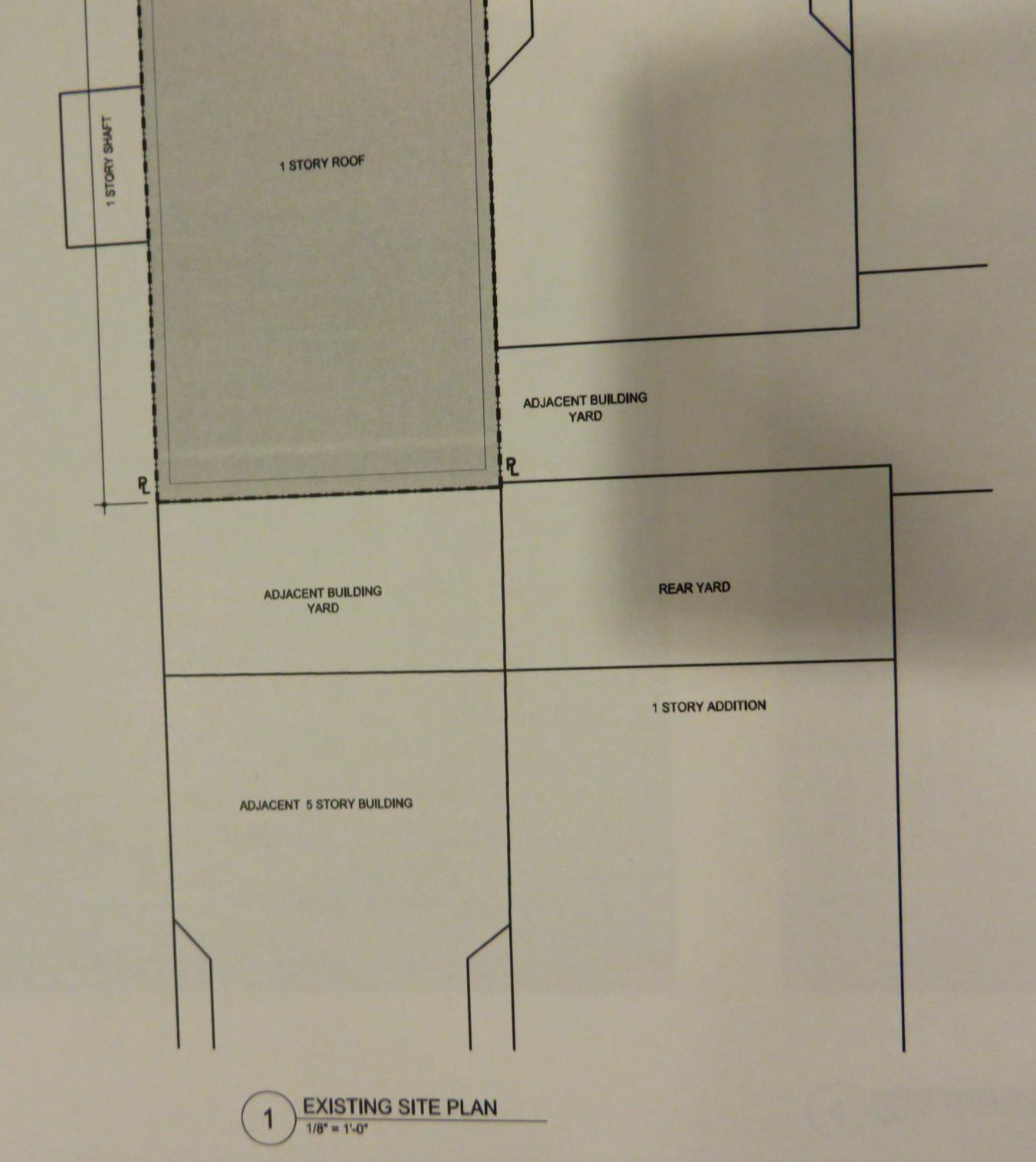


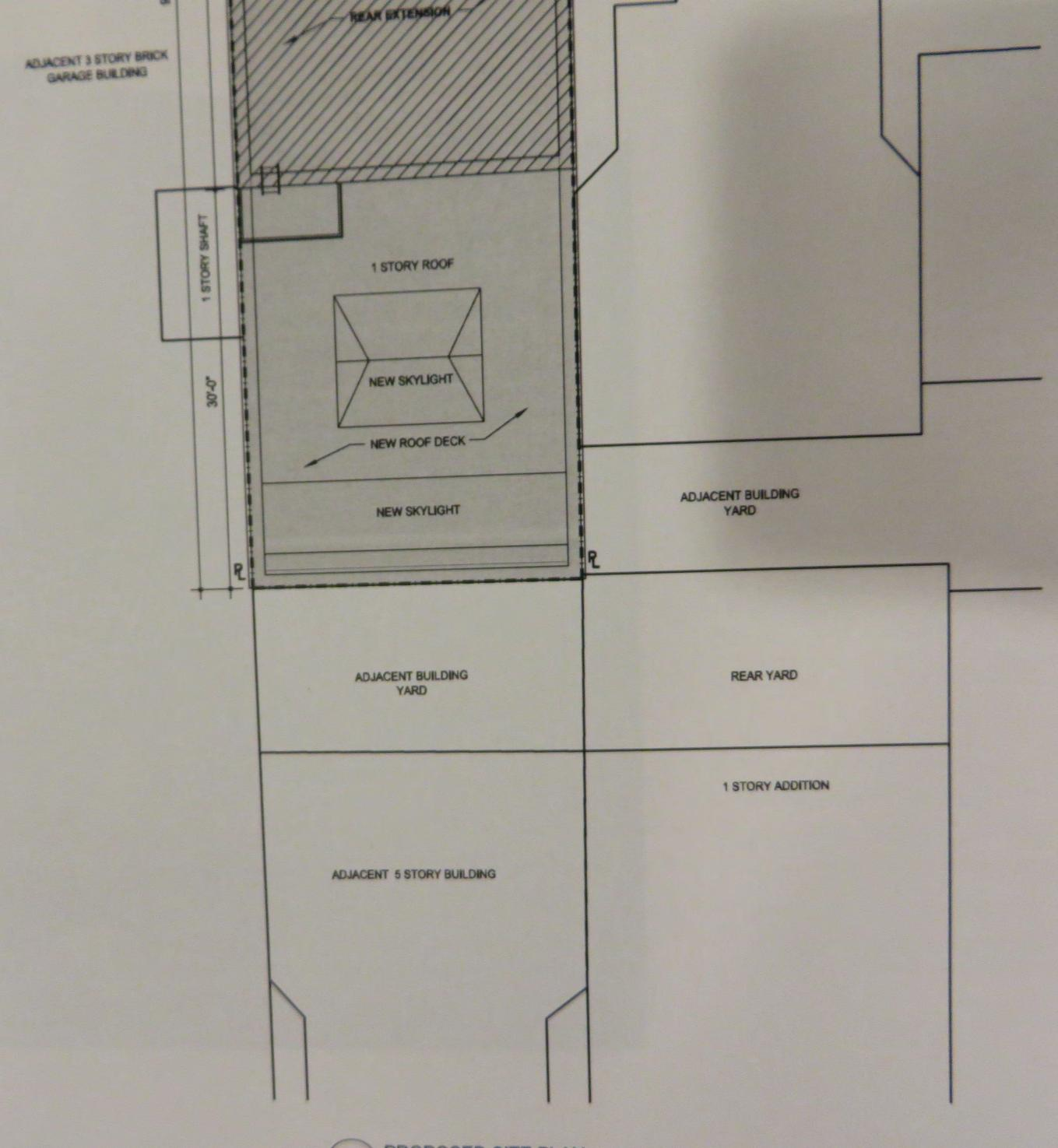












PROPOSED SITE PLAN

DALE MENE OF DECT TOWN THE PARK IT HOW SALE THE PARK IT HOW SALE THE PARK IN T

AND DOD SOMEON

Date of DESCRIPTION DO Scale (SPACE) Day Re Pag Sec (1684-179)

MARTICH STREET SEMINATER



LENGY REAR FACADE 14 MORTON WEST FACADE 14 MORTON 1 STORY REAR ROOF TI LERGY STREET-EDISTING I STORY ADDITION RE-LANDMARKS DESIGNATION 13 LERGY STREET-EXSESSED 1 STORY ADDITION PRE-LANDISANCE DESIGNATION

HE MORTON STREET-EXISTING 1 STORY ADDITION: PRE-LANDMARKS DESIGNATION



1 REAR YARD PHOTO



2 REAR YARD PHOTO - VIEW FROM UPPER ROOF



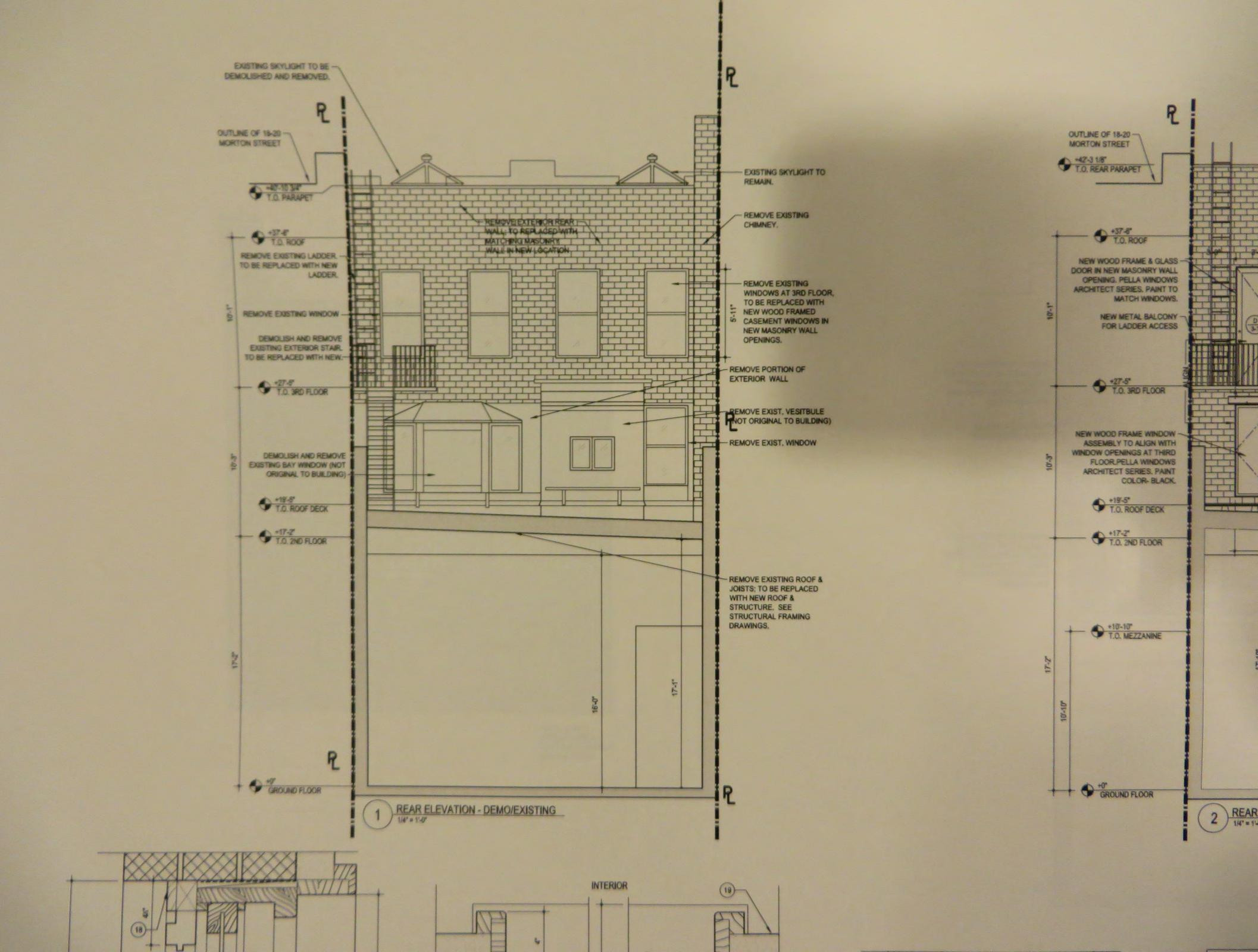
5 REAR YARD PHOTO - BLOCK REAR ADDITIONS

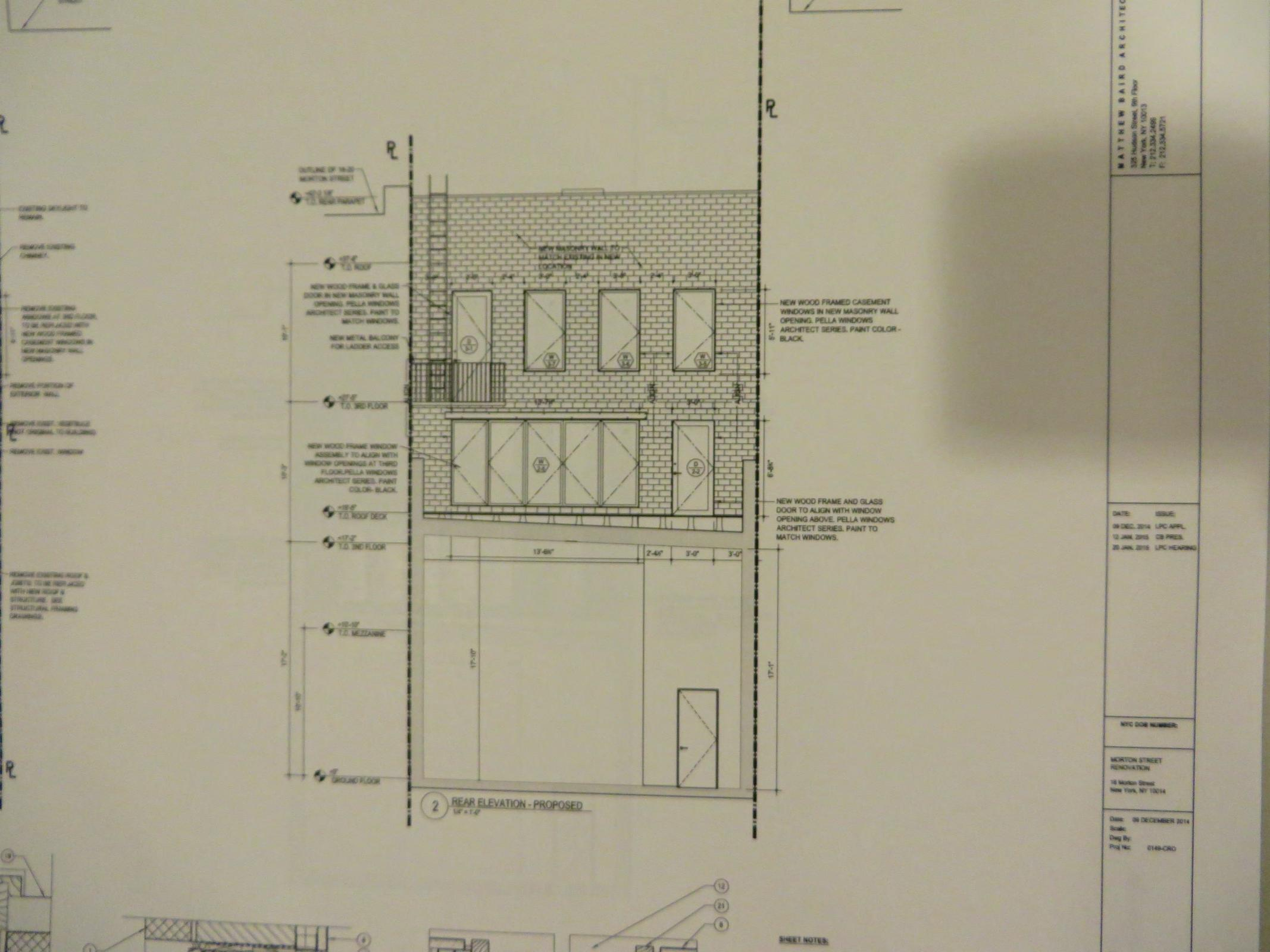
EXECUTE A LEG DESIGN STATE OF THE SECOND STATE


REAR YARD PHOTO - WI REAR EXTENSION VOLUME COLLAGE

3 REAR YARD PHOTO

PERMIT LM-004.0







APPROXIMATE
OUTLINE OF NEW
WINDOWS & DOOR AT
SECOND FLOOR.

NEW WOOD FRAME & GLASS — DOOR IN NEW MASONRY WALL OPENING. PELLA WINDOWS ARCHITECT SERIES, PAINT TO MATCH WINDOWS. NEW WOOD FRAMED CASEMENT
WINDOWS IN NEW MASONRY WALL
OPENING, PELLA WINDOWS
ARCHITECT SERIES, PAINT COLOR BLACK, NEW METAL BALCONY -FOR LADDER ACCESS NEW WOOD FRAME WINDOW
ASSEMBLY TO ALIGN WITH
WINDOW OPENINGS AT THIRD
FLOOR. PELLA WINDOWS
ARCHITECT SERIES. PAINT
COLOR- BLACK NEW WOOD FRAME AND GLASS
DOOR TO ALIGN WITH WINDOW
OPENING ABOVE, PELLA WINDOWS
ARCHITECT SERIES, PAINT TO
MATCH WINDOWS.

